

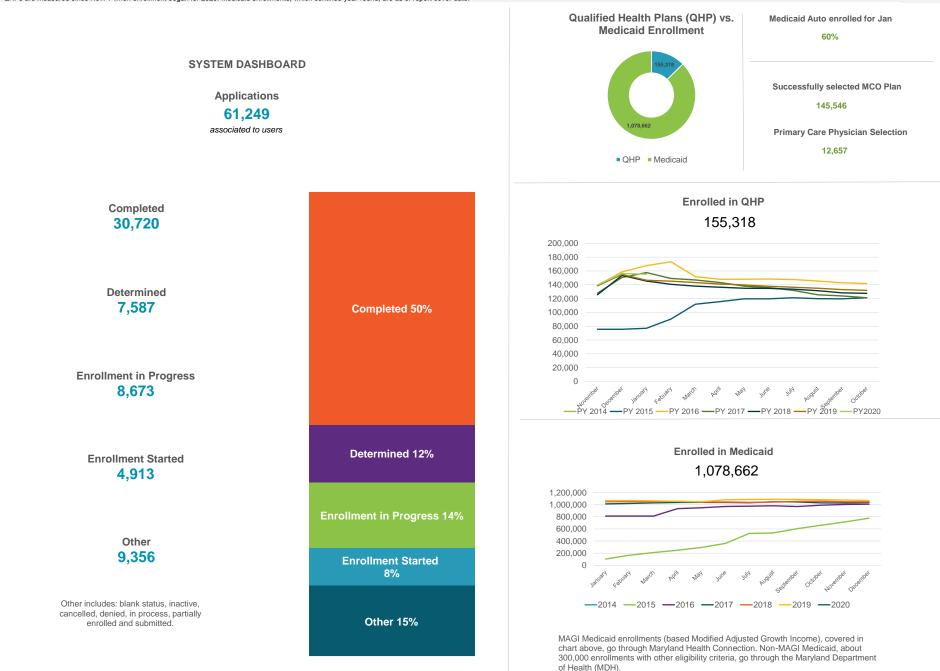
DATA REPORT

January 31, 2020

2 SUMMARY DASHBOARD | 3-4 QUALIFIED HEALTH PLANS | 5-10 ENROLLMENT | 11 SHOP | 12 CONSUMER ASSISTANCE | 13 WEBSITE & MOBILE

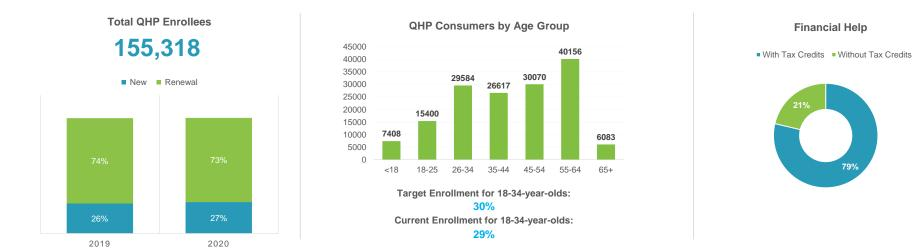
SUMMARY DASHBOARD

QHPs are measured since Nov. 1 when enrollment began for 2020. Medicaid enrollments, which continue year-round, are as of report cover date.

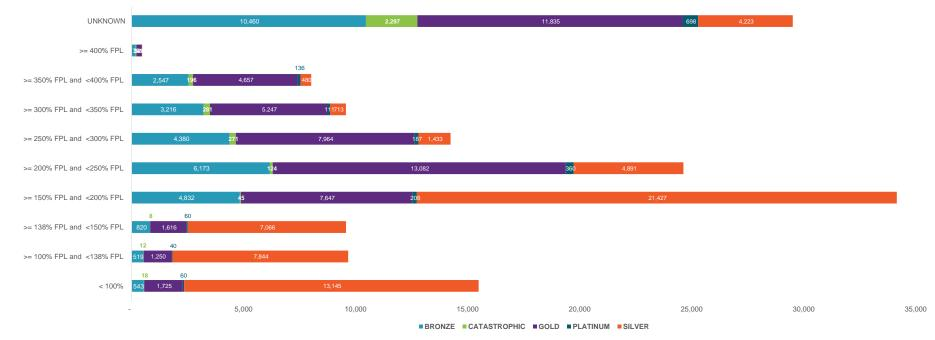


QUALIFIED HEALTH PLANS DASHBOARD

Period is from start of open enrollment Nov. 1 to the end date on report cover.



QHP Enrollment by Household Income and Metal Level

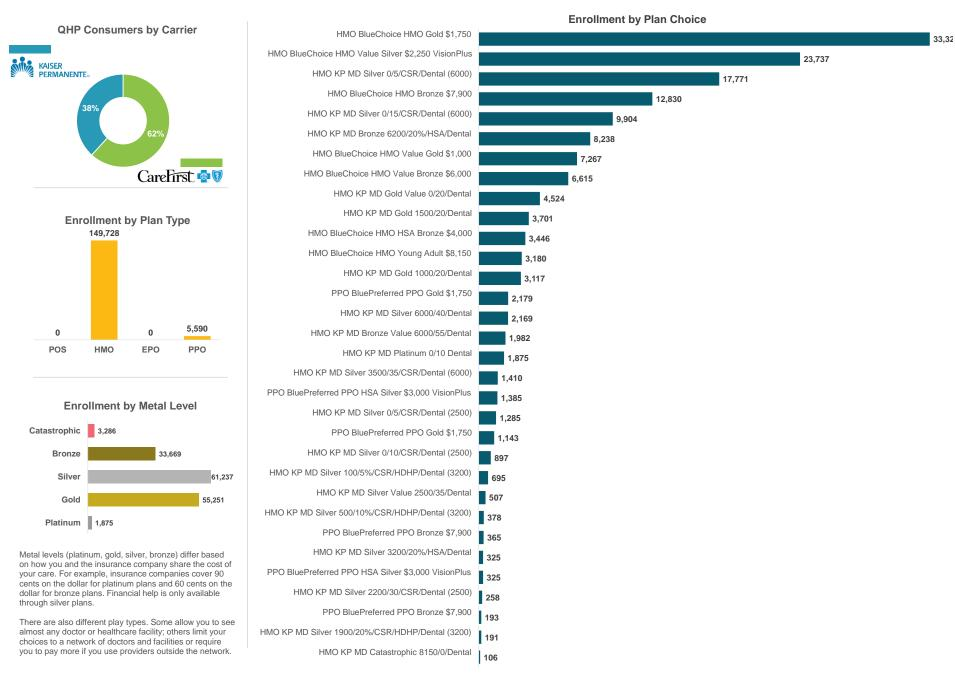


**Enrollees who did not submit household income information and thus were not eligible for financial help.

Household income eligibility based on percentages above the Federal Poverty Level, defined as \$12,140 for an individual and \$25,100 for a family of four.

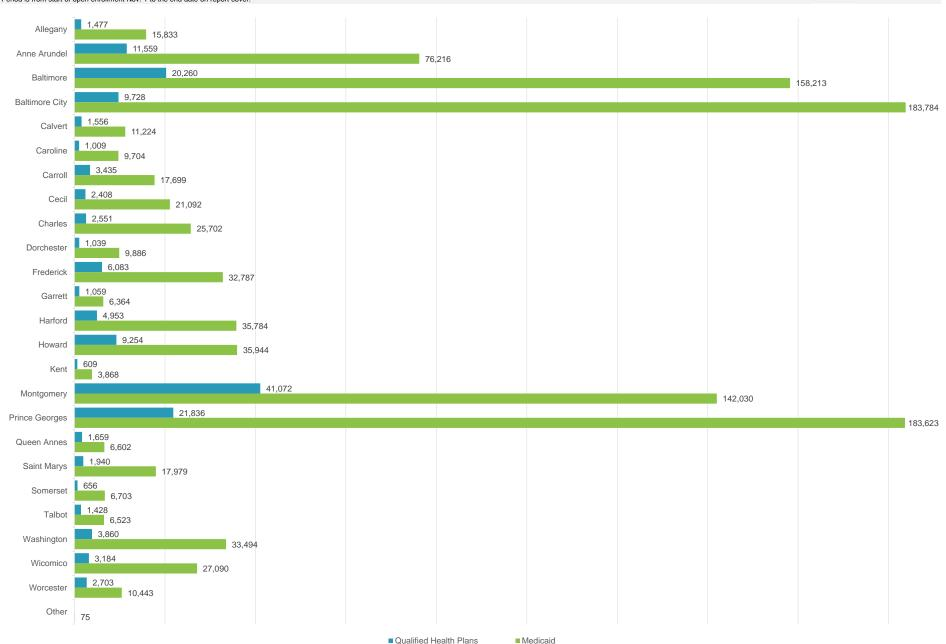
QUALIFIED HEALTH PLANS SELECTIONS

Period is from start of open enrollment Nov. 1 to the end date on report cover.



ENROLLMENT DISTRIBUTION BY COUNTY

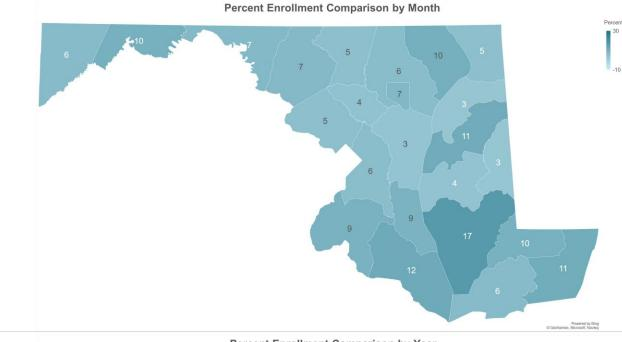
Period is from start of open enrollment Nov. 1 to the end date on report cover.



"Other" enrollees may include dependents living out of state and residents of border counties whose mailing addresses may be in the ZIP code of a neighboring state.

QUALIFIED HEALTH PLANS BY COUNTY

Change compares period beginning with start of open enrollment Nov. 1 and ending on end date on the report cover with comparable time frame a year earlier (closest date available +/- 3 days).



Largest Growth by Month

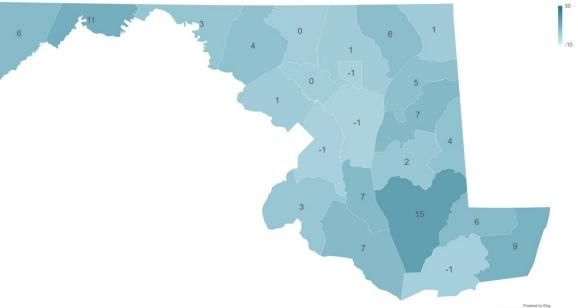
Dorchester

17% change

Smallest Growth by Month

Caroline 3% change





Largest Growth by Year

Dorchester

15% change

Smallest Growth by Year

Anne Arundel

-1% change

County lines include bodies of water.

© GeoNames, Microsoft, Navteo

Series1

QUALIFIED HEALTH PLANS RACE AND ETHNICITY

Period is from start of open enrollment Nov. 1 to the end date on report cover.



Race/ethnicity is reported voluntarily.

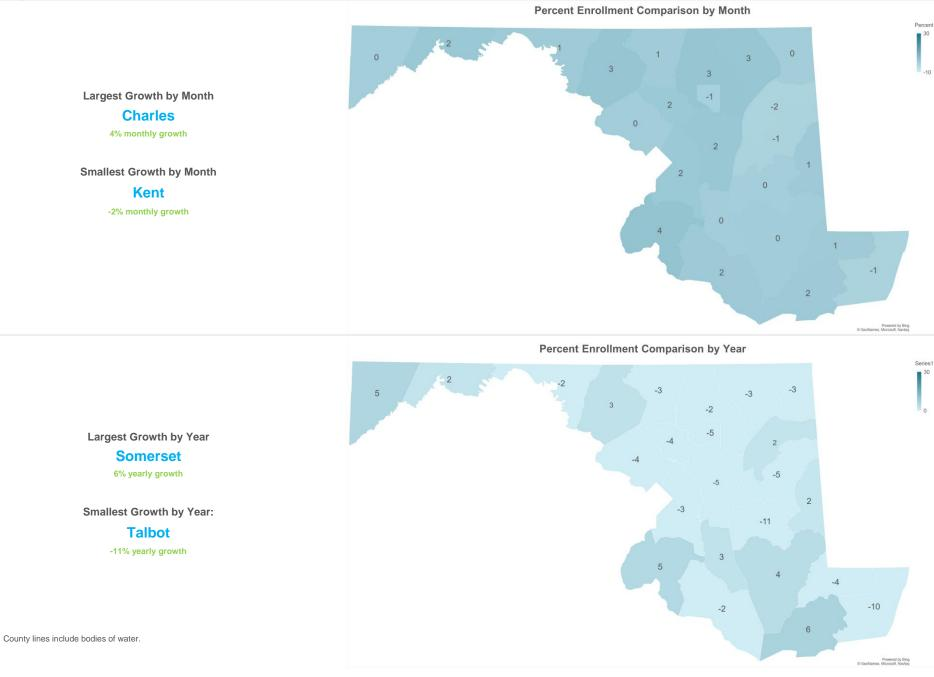
Individuals reporting voluntarily as Hispanic by ethnicity are also counted under race as they reported it.

Hispanic Enrollment as a % of Total

Enrollment Percentages by Race by County

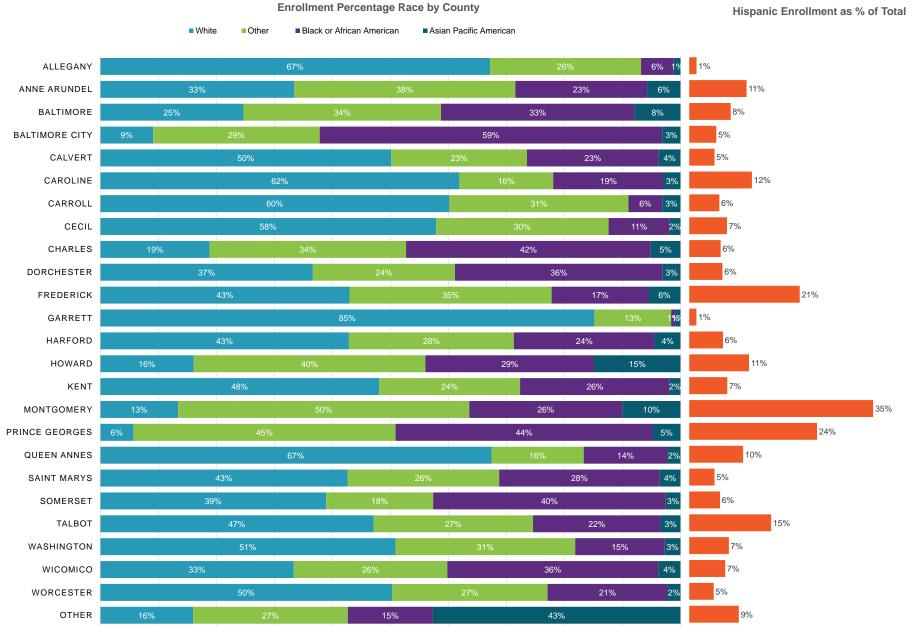
MEDICAID BY COUNTY

Change compares enrollment on DATE OF report cover with one year earlier.



MEDICAID RACE AND ETHNICITY

Enrollment as of date on report cover..

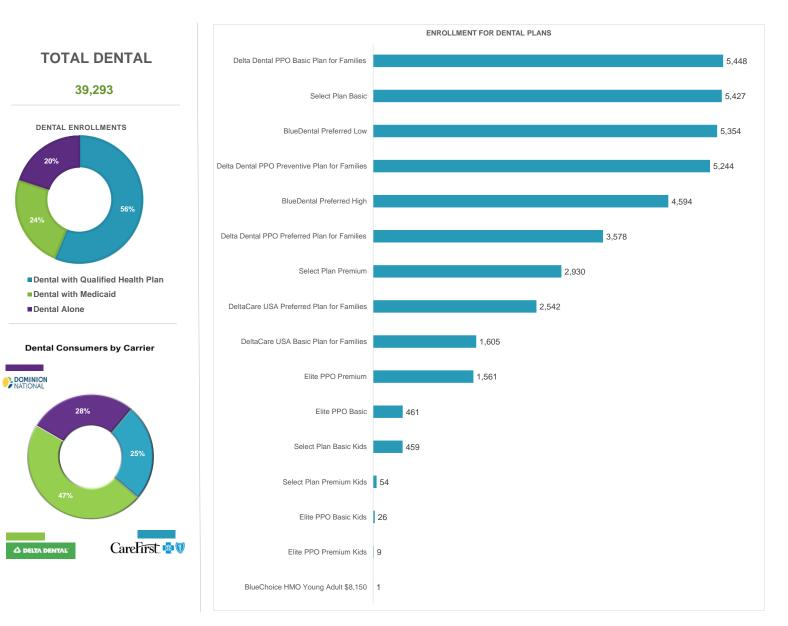


Race/ethnicity is reported voluntarily.

Individuals reporting voluntarily as Hispanic by ethnicity are also counted under race as they reported it.

DENTAL HEALTH PLANS SELECTIONS

Period is from start of open enrollment Nov. 1 to the end date on report cover.



SMALL BUSINESS HEALTH OPTIONS PROGRAM (SHOP) ENROLLMENT

SHOP enrollments, which continue year-round, are as of Dec 31



CONSUMER ASSISTANCE

Change compares period from start of open enrollment Nov. 1 to the end date on report cover with comparable time frame a year earlier (closest date available +/- 3 days).

